









37th Annual Production Sale Thursday, November 18, 2010 at 1:00 pm at the ranch in Warner, Alberta

Welcome to our 37th Annual Production Sale

Welcome to LCI's Annual Production Sale...the only place

our cattle are put to auction. We would like to thank our customers and friends who have supported us and make our progress possible!

Good times in the cattle industry are coming and will be around for sometime. That's what the buzz in the business today (with way lower cattle numbers). What a change a year makes, DRY DRY DRY last year...WET WET WET to the extreme this year! A spring that gave us all a few more grey hairs to a summer of tremendous grass and lots of hay. We all hope

we can get all our late seeded crops off before the snow flies! Four generations of Doenz's have been breeding purebred cattle. We are committed to continuing making strides to better our cattle. We want them to be efficient, easy fleshing and rancher friendly. The quality and consistency we feel

The Doenz Family Nelson L Paula Doenz, Brad L Veronica Doenz, Kristy L Ken Robinson

runs deep in our herd we feel you will find quality from lot 1 through to the final lot. As

through to the final lot. As you study the catalogue you will see the EPDs, herd sires, and sale animals are at the top of the breed.

As we have been in the past we are here for you and stand behind our cattle, we will be here tomorrow if you need us. We are here to be of service, consider using our free wintering program on bulls or free fall delivery (see Sale Terms & Conditions for all details). Pay half cash sale day and the balance on June 1st, 2011, interest free. Feel free to contact any one

of us listed in the phone directory to help you make the right selection for your herd.

The Doenz Family

Thursday, November 18, 2010

1:00 p.m. at the Ranch Sale Day Phones

(403)642-7696 or (403)642-7694

Nelson & Paula Doenz (403)642-2380

Brad & Veronica Doenz (403)642-3894

Cell Phone Directory: Nelson....(403)642-7696

Paula(403)642-7695 Brad(403)642-7694

Josh......(403)642-7583


Fax: (403)642-2471 E-mail: doenzranches@gmail.com PO Box 362, Warner, Alberta Canada T0K 2L0



View catalogue on-line: www.doenzranches.net



Helen Doenz with Brad and Veronica Doenz



Josh Pickett

Volume Discount

Purchase 5 to 9 bulls and take 5% off the total price.

OR.

Purchase 10 or more animals and take 10% off.



Thank you for attending our 37th sale.

We appreciate your business.



Terms and Conditions

TERMS: Cash or half cash – balance due June 1st, 2011, interest free. If half cash terms are desired, we request that the buyer leave a post-dated cheque. US buyers please note – US funds will be accepted at par; exchange will be calculated per bank exchange rates as at sale day morning.

New Volume Discount

Purchase 5 to 9 bulls and take 5% off the total price. OR

Purchase 10 or more animals and take 10% off.

SALE REPRESENTATIVES:

Bob Balog, Auctioneer	403.382.5727
Louis Balog	403.331.0611
Brad Balog	403.642.7444
Ben Brillhart, Hereford World	406.855.2021
Brad Dubeau, CHD	403.512.2235
Marc Hotchkiss, Hereford America.	605.866.4495

GUARANTEE: Bulls are guaranteed to be breeders. If failing to be satisfactory breeders, they will be replaced or a credit given on purchase of replacement. They must be returned to us for evaluation of the animal in good health and properly cared for. In any event, the sellers are responsible only to the extent of the purchase price of said animal. Each animal becomes the responsibility of the purchaser as soon as sold. Standard Canadian Hereford Association guarantee applies.

DELIVERY:

<u>Bulls:</u> If the buyer wishes, free <u>fall</u> delivery up to <u>300</u> miles to central points, and \$100 deducted off price or free <u>wintering</u> and the bulls picked up by <u>April 1st, 2011.</u> All bulls must be insured, available sale day from Heather Barr, CFI.

<u>USA:</u> Animals going to the USA will be delivered through the Coutts/ Sweetgrass border with federal health papers. Buyer assumes transportation costs from Sweetgrass, Montana. Again, animals need to be insured and we will co-operate with any other arrangements that need to be made on all animals.

<u>LIABILITY</u>: Mishaps at cattle sales are very rare and every precaution will be taken for the safety of visitors; however, the owners and management assume no liability should an accident occur.

Errors: If errors are noted in the catalogue, corrections announced from the stand take precedence over printed material.

ACCOMMODATIONS: Reservations can be made for you, just contact us. There is a paved, lighted airstrip 2.5 miles from the ranch. Contact us to pick you up at the airfield.



HEATHER BARR

Suite 375, 13220 St. Albert Trail Edmonton, AB T5L 4W1 Toll Free: 1-877-472-8678 Fax: (780) 448-0281 Web: www.cdnfarmins.com

Home: (403) 337-0052 Fax: (403) 337-0052 Cell: (780) 853-7067 Email: hbarr@cdnfarmins.com

Farm • Livestock • Commercial • Personal Lines



Nelson received the award in 2010

Livestock Industry Leader
Awarded by the
Record Stockman
at the Denver Stock Show.
This award has never been won by
the same family twice before!



Helen and Leo received the award in 1987





LCI 107R RIBSTONE 33X

LCI 33X February 19 2010 BW: 90 Adj WWT: 740

K 64H RIBSTONE LAD 157K

LCI 157K RIBSTONE 107R

LCI 82H KAHLUA ANDIE 174M LCI 6H WALDO 125P

LCI 125P NELLIE 105S

LCI T097 TAM O'LASS 43M

The complete package! Stylish, thick and full of muscle. Reasonable birth weight, explosive growth, yet is highly maternal. Super carcass merit. A full brother to our own 154U

bull. His knock out dam is close to flawless. She is pigmented (freckle faced) with an outstanding udder. We would love to have a whole herd like her.

			F	all 2010	EPD'	$s \sim 1$	Top of t	he bree	d in bl i	ue			
CE	BW	WW	YW	Milk	TM	MCE	SC	CW	Stay	FMI	Fat	REA	Marb
1.1	4.7	50.7	93.9	27	52.4	1.5	1.2	59.4	0.1	167.3	-0.011	0.37	0.17
		20%	5%	3%	4%		4%	15%			25%	20%	10%



LCI BD 40U NORTH STAR 372X

C02939942 LCIB 372X

R 0041 NORTH STAR 40U

R STARLETTE 511

LCI 157K RIBSTONE 107R

LCI BD 107R RIBSTONE LASS 326U

LCI BD 46P SARA 416S

Our freshest genetics! 40U x 107R daughter and what an individual he is. A calf with excellent muscle design, wide topped and long hip. Light birth weight, big weaning weight and super carcass merit. His first calf dam is

a big barrel female with excellent milk flow with an udder that will never break down. She raised this big calf, yet is in good fiddle herself.

			F	all 2010	DEPD'	s ~ 1	Top of t	he bree	ed in bl	ue			
CE BW WW YW Milk TM MCE SC CW Stay FMI Fat REA Marb													
2.5	4.4	51.9	87.7	25.7	51.7	0.3	1.0	-	-	176.9	-0.033	0.58	0.05
15%		15%	10%	5%	5%		15%			1%	3%	2%	35%





LCI 107R RIBSTONE 25X

C02939886 LCI 25X February 10 2010 BW: 82 Adj WWT: 725

K 64H RIBSTONE LAD 157K

LCI 157K RIBSTONE 107R

LCI 82H KAHLUA ANDIE 174M LCI 6H WALDO 125P

LCI 125P MISS WALDO 94T

LCI 90M MRS KING 120P

A curve bender! This bull has light birth weight, high performance with epds at the top of the breed across the board. Now lets look at this individual...he's stylish, full of muscle, very eye appealing, short marked and fully pigmented. His dam is faultless! Look at the maternal giants in his pedigree...157K, 107R, 125P, Kahlua twice, and Royal Red.



20%

25%

YW

87.7

15%

CE

0.8

BW

6.0

WW

51

15%

Milk

28.1

5%

10%

45%

30%

Fall 2010 EPD's \sim Top of the breed in blue

							1 3						
CE	BW	WW	YW	Milk	TM	MCE	SC	CW	Stay	FMI	Fat	REA	Marb
3.2	3.2	48	81.9	25.5	49.5	0.9	1.0	-	-	148.6	-0.006	0.48	0.09
	40%	25%	20%	10%	5%					10%	35%	10%	25%

LCI WB 40U NORTH STAR 888X

C02940014 LCI 888X February 14 2010 BW: 95 Adj WWT: 661

45%

10%

CJH L1 DOMINO 0041

R 0041 NORTH STAR 40U

R STARLETTE 511 K 64H RIBSTONE LAD 157K

JTB RIBSTONE LASS 902P

LCI 9K QUIGLEY MISS ET 222M

A big hipped calf with extra length and plenty of middle. Light birth weight, top performance and milk in the top 10% of the breed. 902P, the dam is a producer, she's easy fleshing, moderate framed and correct. She's the dam of our 838U herd bull, so you know what we think of her! 888X has breed leading carcass merit!



MCE

2.1

TM

53.6

SC

1.3

CW

51.8

5%

Stay

0.4

FMI

154.9

Fat

-0.007

REA

0.27

Marb

0.15

15%

LCI 157K RIBSTONE LAD 162X

C02940081 LCI 162X February 04 2010 BW: 99 Adj WWT: 689

STANDARD 16E RIBSTONE 64H

K 64H RIBSTONE LAD 157K

K 61Z SUPER LADY 41G LCI 6K KINGSTON 90M

LCI 90M KINGSTON LADY 123R LCI 82H MISS KAHLUA 94K

If you haven't used a 157K son yet, 162X is one of his best! Right out of the 157K mold – thick meaty, short marked and pigmented. 123R is the dam of our 159T bull and is a top cow in my regard. This bull will add a new dimension to your herd.



			F	au 2010	J EPD'	$s \sim 1$	lop of t	ne bree	ed in bli	ie			
CE	BW	WW	YW	Milk	TM	MCE	SC	CW	Stay	FMI	Fat	REA	Marb
2.7	4.0	43.7	76.6	21.8	43.6	0.9	0.8	-	1	159.5	-0.025	0.40	0.02
15%		45%	30%	20%						3%	10%	15%	

LCI KK STAVRO 575X

C02939938 LCI 575X February 01 2010 BW: 92 Adj WWT: 740

CJH L1 DOMINO 0041

R 0041 NORTH STAR 40U R STARLETTE 511

LCI 157K RIBSTONE 52N
LCI 52N RIBSTONE LASS 53U

STORMOUNT 17L

A well balanced muscular bull that has extra eye appeal. He is out of a first calf heifer. A light birth weight, a weaning weight of 740 lbs, super milk and good carcass numbers.



Fall 2010 EPD's	~	Top of the breed in blue
-----------------	---	--------------------------

CE	BW	WW	YW	Milk	TM	MCE	SC	CW	Stay	FMI	Fat	REA	Marb
1.8	5.3	48.1	84.4	29.2	53.3	1.1	1.3	50	0.3	160.3	-0.012	0.25	0.18
		25%	15%	1%	3%		10%	25%		3%	20%	40%	10%

LCI 157K RIBSTONE LAD 96X

C02940027 LCI 96X February 23 2010 BW: 98 Adj WWT: 692

STANDARD 16E RIBSTONE 64H

K 64H RIBSTONE LAD 157K K 61Z SUPER LADY 41G

LCI KAHLUA 82H

LCI 82H KAHLUA LASS 133M LCI SOUTH RIDGE LASS 186K

A super bull calf with a tremendous mother! He has it all...pigmented, short marked and a fresh look to him. Great epds all across the board. He is in the top 1% of the breed for milk. You can build a herd around 96X.



Fall 2010 EPD's Top of the breed in blue BWWW YW Milk TM MCE SCCW Marb CE Stay FMI Fat REA 96.4 26.4 54.8 184.7 -0.036 0.33 0.06 -0.5 6.3 56.7 1.4 1.3 72.3 -1.3 1% 35%

LCI 107R RIBSTONE 22X

C02939879 LCI 22X February 12 2010 BW: 98 Adj WWT: 755

K 64H RIBSTONE LAD 157K

LCI 157K RIBSTONE 107R LCI 82H KAHLUA ANDIE 174M BP ROBIN HOOD 6N

LCI 6N RANCHER LADY 106S LCI T097 TAM O'LASS 43N

A red eyed solid marked calf that has very strong performance. You'll love his muscle pattern and extra length of body. Big milk epds and carcass. His dam is the right kind to have a herd sire out of.



LCI 107R RIBSTONE 93X

C02940025 LCI 93X February 16 2010 BW: 90

Adj WWT: 656


K 64H RIBSTONE LAD 157K

LCI 157K RIBSTONE 107R LCI 82H KAHLUA ANDIE 174M

LBH 20J STANMORE 31R LCI 31R STANMORE LASS 151T

LCI 90M MRS KINGSTON 83R

A full brother to our high selling bull last year 70W going to Mark Lohner. 93X is going to be a top contender also. He has great body shape and is fully pigmented. Look at his carcass numbers...top 10% for both REA and marbling, top 1% for fat. In fact, he is tops in all his epd's. You have to respect 151T, a 31R daughter for her productivity.



Fall 2010 EPD's ~ Top of the breed in blue

							$^{+}\mathbf{F}^{-+}\mathbf{J}^{-+}$						
CE	BW	WW	YW	Milk	TM	MCE	SC	CW	Stay	FMI	Fat	REA	Marb
1.9	4.6	54.7	91.6	26.9	54.3	2.4	1.2	59.2	0.6	193.6	-0.041	0.45	0.18
		10%	10%	3%	3%		4%	15%		1%	1%	10%	10%



Fall 2010 EPD's Top of the breed in blu

							rJ			•			
CE	BW	WW	YW	Milk	TM	MCE	SC	CW	Stay	FMI	Fat	REA	Marb
-0.5	6.2	52.9	84.6	24.6	51.1	2.4	1.1	64.9	-1.2	166.4	-0.026	0.22	0.13
		15%	15%	10%	5%	15%	10%	10%		1%	5%		15%

LCI 159T STANMORE 191X

C02940102 LCI 191X March 8 2010 BW: 101 Adj WWT: 662

LBH 20J STANMORE 31R

LCI 31R KING STANMORE 159T LCI 90M KINGSTON LADY 123R K 64H RIBSTONE LAD 157K

LCI 157K RIBSTONE LASS 33P LCI 172H DUNBAR GIRL 103K

A March calf out of our 159T sire. He's going to grow into one of the best. He already shows excellent muscle expression. 33P is the right kind, a 157K daughter that is easy fleshing, good uddered and excellent feet. She is herd sire mother material.



BW

2.7

CE

3.3

Fall 2010 EPD's Top of the breed in blue WW YW Milk TM MCE SC CW Marb Stay FMI Fat REA 42.4 71.9 24.0 45.2 172.1 -0.037 1.1 1.0 0.49 0.13 10%



LCI 40U NORTH STAR 11X

C02939763 LCI 11X February 14 2010 BW: 92 Adj WWT: 707

CJH L1 DOMINO 0041

R 0041 NORTH STAR 40U R STARLETTE 511 K 64H RIBSTONE LAD 157K

LCI 157K RIBSTONE GAL 54R

LCI SOUTH RIDGE LASS 159J

This bull is as long as a freight train, yet has thickness to him. His 157K dam consistently raises performance cattle. She has two heifers that have been retained in our herd. Can be used on heifers. Expect super females and still a top carcass individual!



LCI 107R RIBSTONE 17X C02939868 LCI 17X February 08 2010

BW: 99

Adj WWT: 688 K 64H RIBSTONE LAD 157K

LCI 157K RIBSTONE 107R LCI 82H KAHLUA ANDIE 174M

BP ROBIN HOOD 6N

LCI 6N ROBIN HOOD MISS 71R LCI 81F ANDY GIRL 41L

A fellow that is stylish, has extra middle and good performance. His dam is a steady eddie (brings a big calf home every fall), with an exceptional udder.



WW Milk MCE SC CWStay FMI Marb YWTM Fat REA 47.0 77.4 23.0 46.5 -0.7 1.2 44.3 -0.4 155.1 -0.026 0.24 -0.05 4.5 30% 30% 15% 15% 10% 5% 35%

LCI 159T STANMORE 12X
C02939766 LCI 12X February 13 2010

C02939766 LCI 12X Feb BW: 95 Adj WWT: 699

LBH 20J STANMORE 31R

LCI 31R KING STANMORE 159T LCI 90M KINGSTON LADY 123R LCI 6H WALDO 125P

LCI 125P MISS WALDO 164T LCI MADISON DEBI 183G

Short marked and pigment coming from both his parents. 183G is the grandmother of 107R. Special maternal pedigree and a pretty neat calf.



Fall 2010 EPD's Top of the breed in blue CE BWWW ΥW Milk TM MCE SC CWStay FMI Fat REA Marb 6.0 51.7 83.0 24.2 50.1 0.8 73.5 0.0 132.3 -0.001 0.23 000 15% 15% 10%

14

LCI 107R RIBSTONE 5X

C02939746 LCI 5X February 26 2010 BW: 98 Adj WWT: 764

K 64H RIBSTONE LAD 157K

LCI 157K RIBSTONE 107R

LCI 82H KAHLUA ANDIE 174M LCI 6K KINGSTON 90M

LCI 90M MRS KING 111P STORMOUNT 17L



			F	all 2010	O EPD'	s ~ '	Top of t	he bree	ed in bl	ue			
CE	BW	WW	YW	Milk	TM	MCE	SC	CW	Stay	FMI	Fat	REA	Marb
1.2	4.7	47.4	79.4	23.2	46.9	2.5	1.1	45.0	0.6	159.2	-0.019	0.32	0.15
			25%	15%	20%					3%	15%	15%	15%

A carcass calf with extra performance. A clean made bull out of an easy fleshing good milking cow.



LCI BD 157K RIBSTONE 361X

LCIB 361X February 18 2010 BW: 98 Adj WWT: 678

STANDARD 16E RIBSTONE 64H

K 64H RIBSTONE LAD 157K K 61Z SUPER LADY 41G LCI KAHLUA 82H

LCI BD 82H KAHLUA LADY 150N LCI 6H OSWALD LASSY 61L

The 157K x Kahlua cross has worked really well for us. 107R and 83S are representive of the cross. A short marked, pigmented bull out of a excellent young cow.



			F	all 201	O EPD?	$s \sim 1$	Top of t	he bree	ed in <mark>bl</mark>	ue			
CE	BW	WW	YW	Milk	TM	MCE	SC	CW	Stay	FMI	Fat	REA	Marb
1.4	5.3	47.4	78.2	28.8	52.5	2.1	1.4	52.7	1.0	151.9	-0.009	0.18	0.22
		25%	30%	2%	3%					4%	25%		5%

	Fall 2010 EPD's ~ Top of the breed in blue														
CE	BW	WW	YW	Milk	TM	MCE	SC	CW	Stay	FMI	Fat	REA	Marb		
1.6	4.7	50.4	85.4	25.9	51.1	1.2	1.2	55.3	-0.1	157.2	-0.014	0.32	0.08		
		20%	15%	10%	5%		4%	15%		4%	20%	25%	25%		

EPD's

STAY

0.6

143.1

-0.018

0.49

-0.17

LCI 107R RIBSTONE 20X

C02939875 LCI 20X February 11 2010 BW: 96 Adj WWT: 680

K64H RIBSTONE LAD 157K

LCI 157K RIBSTONE 107R

LCI 82H KAHLUA ANDIE 174M LCI 6H WALDO 125P

LCI BD 125P MISS WALDO 108T

LCI 148L REFORM LASS 167P

Short marked, pigmented and stylish. His good mother has pigment on her udder also. A performance calf with milk bred in. Also top carcass numbers.

LCI WB 40U NORTH STAR 805X

LCI 805X C02939945 February 10 2010 BW: 92 Adj WWT: 767

CJH L1 DOMINO 0041

R 0041 NORTH STAR 40U

R STARLETTE 511 JNHR RED STANDARD 68R

LCI WB STANDARD GAL 812U JTB 82H KAMELLIA 802N

A top end bull calf with a weaning weight of 767 lbs and an index of 112, out of a first calf 68R daughter. He's got the extra muscle 40U

puts into his calves.							FMI
	Fall 201	EPD's ~ Top of the breed in blue					Fat
CE	BW	WW	YW	Milk	TM	MCE	REA
-0.2	5.3	48.9	82.1	19.6	44.0	-0.4	
		30%	20%	20%	25%		Marb.



Top

15%

15%

10%

LCI 107R RIBSTONE 21X

C02939877 LCI 21X February 15 2010 Adj WWT: 735

K 64H RIBSTONE LAD 157K

LCI 157K RIBSTONE 107R

LCI 82H KAHLUA ANDIE 174M BP PANDA 122P

LCI 122P PANDA 73T

LCI 6H OSWALD 112M

Red eyed, short marked calf that has lots to offer. Light birth weight, top performance, and milk in the top 10% of the breed. Carcass is also excellent. Look up his dam sale day and you will like this red eyed excellent uddered cow.

		1. 65	a EDD1	E 11 201			
Fa		d in blue	f the bree	~ Top o	U EPD'S	Fall 201	
	MCE	TM	Milk	YW	ww	BW	CE
RI	MCE	I M	IVIIIK	Y W	w w	BW	CE
ICI	3.2	52.5	24.8	93.7	55.4	4.5	1.5
М							
IVI	5%	4%	10%	5%	10%		30%





Top

2%

10%

1%

4%

25%

25%

Top

5%

10%

1%

2%

25%

Top

5%

30%

2%

1%

3%

25%

0

EPD's

CW

STAY

FMI

EPD's

STAY

EPD's

1.2

47.3

2.3

171.0

-0.031

0.30

1.4

69.0

-0.5

172.1

-0.027

0.30

0.09

1.2

63.0

0.9

174.6

-0.035

0.32

0.02

LCI 40U NORTH STAR 37X

C02939897 LCI 37X February 11 2010 BW: 95 Adj WWT: 708

CJH L1 DOMINO 0041

R 0041 NORTH STAR 40U

R STARLETTE 511 LCI 6K KINGSTON 90M

LCI 90M MRS KING 65P

LCI 104K DUNBAR MISS 157M

A 40U son with a 95 lb birth weigh weaning weigh pigmented, as

ght of 704 lbs. A light colored, nd easy fleshing bull.	CW STAY	-	
	FMI	133.0	25%
EPD's ~ Top of the breed in blue	Fat	-0.011	25%
WW YW Milk TM MCE 44.0 69.9 22.0 44.0 0.8	REA	0.39	15%
15% 25%	Marb.	-0.04	

ing

per-

for-

EPD's

A 40U bull calf that is

really coming along.

A modest 92 lb birth

EPD's

EPD's

SC

weight, yet breed lead-

0.7

0.6

K 64H RIBSTONE LAD 157K

LCI 157K RIBSTONE 107R

LCI 82H KAHLUA ANDIE 174M BP ROBIN HOOD 6N

LCI BD 6N PENNY 414S

LCI BD 82H KAHLUA LADY 150N

A short marked calf with light birth weight bred leading performance and milk in the top 10% of the breed. He has excellent carcass also!

Fat		d in blue	f the bree	~ Top o	0 EPD's	Fall 201	
	MCE	TM	N (C11-	37337	ww	BW	CE
RE.	MCE	TM	Milk	YW	w w	BW	CE
TCD.	1.9	51.4	25.0	87.8	52.8	4.4	1.5
	1.,	31.7	23.0	07.0	32.0	7,7	1.5
Ma	20%	5%	10%	10%	15%		

LCI 107R RIBSTONE 177X

C02940085 LCI 177X February 24 2010 BW: 98 Adj WWT: 660

K 64H RIBSTONE LAD 157K

LCI 157K RIBSTONE 107R

LCI 82H KAHLUA ANDIE 174M LCI 172H DUNBAR 104K

LCI 104K DUNBAR MISS 157M

LCI BD 82H KAHLUA 121K

A calf with extra hair, performance and milk. 157M always raises top calves! Breed leading EPD's in 177X

FM.	LI D 3 III 1//X.							
Fat	0 EPD's ~ Top of the breed in blue							
RE	MCE	TM	Milk	YW	WW	BW	CE	
	1.9	53.1	27.4	86.6	51.4	5.0	0.6	
Ma	20%	3%	4%	15%	15%			

LCI 40U NORTH STAR 18X

CE

1.4

30%

Fall 2010

BW

4.0

February 17 2010 C02939871 LCI 18X BW: 92 Adj WWT: 683

CJH L1 DOMINO 0041

R 0041 NORTH STAR 40U

R STARLETTE 511 **BP PANDA 122P**

LCI 122P PANDA 35T

LCI 82H KAHLUA LADY 130L

mance and milk. 35T is bred royally being out of 1201 br

1 130L, who was supreme champion over all							STAY	-	
reeds at Lethbridge Fall Show.							FMI	142.6	15%
	Fall 2010 EPD's ~ Top of the breed in blue						Fat	-0.013	20%
CE	BW	WW	YW	Milk	TM	MCE	REA	0.55	3%
).8	4.2	50.9	79.7	23.6	49.0	1.1			370
		20%	30%	15%	10%		Marb.	-0.02	

LCI 107R RIBSTONE 26X

C02939888 LCI 26X February 14 2010

BW: 93 Adj WWT: 629

K 64H RIBSTONE LAD 157K

LCI 157K RIBSTONE 107R

LCI 82H KAHLUA ANDIE 174M LCI 6K KING 155N

LCI 155N MRS KING 65R

LCI STAR BRIGHT 1J

A below breed average for birth weight and way above average for WW, YW, milk, and STAY

carcass. A stout made calf with lots of meat.							FMI
	Fall 201	0 EPD's	~ Top o	f the bree	d in <mark>blue</mark>		Fat
CE	BW	WW	YW	Milk	TM	MCE	REA
1.3	3.5	45.8	80.1	25.4	48.3	2.7	
30%		35%	25%	10%	10%	15%	Marb.

23	

LCI BD 838U STANDARD 363X

C02939870 LCIB 363X February 12 2010 BW: 94 Adj WWT: 659

JNHR RED STANDARD 68R

LCI WB RED STANDARD 838U

JTB RIBSTONE LASS 902P LCI 157K RIBSTONE 79P

LCI BD 79P RIBSTONE GAL 300T

BP 182E MONTANA LADY 197L

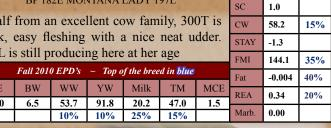
A calf from an excellent cow family, 300T is thick, easy fleshing with a nice neat udder. 197L is still producing here at her age


	F		0				
	Fall 201	Fall 2010 EPD's ~ Top of the breed in blue					
CE	BW	WW	YW	Milk	TM	MCE	H
-2.0	6.5	53.7	91.8	20.2	47.0	1.5	L
		10%	10%	25%	15%		



Top

Top







Top

Adj WWT: 702

February 20 2010

JNHR RED STANDARD 68R

LCI WB RED STANDARD 838U

JTB RIBSTONE LASS 902P

LCI 6H WALDO 125P

LCI 125P WALDO LASS 8T

LCI 266M EXPANSION MISS 131P

0.9 You have to appreciate the performance bred 57.2 15% into this calf, but also expect great females. His dam is short marked, pigmented with a STAY -1.8 nice tight udder. FMI 128.1 Fall 2010 EPD's Top of the breed in blue Fat 0.015 Milk CE BWWW YW TM MCE REA 0.32 25%

CI BD	71S CLOONEY 386X	2
2040100	I CID 206V March 00 2010	

19.9

30%

47.8

0.5

Adj WWT: 681 LCI 6H WALDO 125P

55.8

5%

7.6

-2.8

BW: 90

LCI 125P CLOONEY 71S

LCI 157K RIBSTONE GIRL 126N LCI 157K RIBSTONE 35N

97.9

4%

LCI BD RIBSTONE GAL 301R

LCI BD 82H KAHLUA LADY 150N

							SC	1.1	40%
A March calf not to miss! He shows good							CW	57.5	15%
_		eye app	oeal. I	Oouble	bred K	ahlua	STAY	0.8	20%
and 1:	57K.						FMI	136.5	25%
	Fall 201	O EPD's	~ Top o	f the bree	d in <mark>blue</mark>		Fat	-0.009	25%
CE	BW	WW	YW	Milk	TM	MCE	REA	0.05	
0.8	5.3	42.9	70.7	20.3	41.8	1.9			
				25%	35%	25%	Marb.	0.04	

LCI BD 838U RED STANDARD 89X

C02940021 LCIB 89X January 30 2010

BW: 102 Adj WWT: 643

JNHR RED STANDARD 68R

LCI WB RED STANDARD 838U

JTB RIBSTONE LASS 902P

LCI 72M SUNSHINE LAD 119R

LBH 119R MISS SUNSHINE 252T

LBH 117K MISS RED DOMINO 19M

A well balanced calf with extra performance. His dam is a well balanced Lilybrook cow that is moderate framed with a perfect udder.
Fall 2010 EPD's ~ Top of the breed in blue

that i	is mod	erate fi	ramed	with a	perfec	t ud-	STAY	-0.7	
uci.	E # 201	o EBB1	<i>T</i>	C.I. I			FMI	132	
O.F.		0 EPD's				MOD	Fat	0.003	
-0.8	6.3	53.3	90.6	Milk 16.0	TM 42.7	0.9	REA	0.28	30%
-0.0	0.3	15%	5%	10.0	42.7	0.9	Marb.	-0.13	

LCI 107R RIBSTONE 118X

C02940037 LCI 118X February 03 2010

Adj WWT: 802

K 64H RIBSTONE LAD 157K LCI 157K RIBSTONE 107R

> LCI 82H KAHLUA ANDIE 174M SMITHSTON TAM O'SHANTER ET2

LCI T097 TAM O'LASS 118N

BP MISS MARK DONALD 237A

Powerful performance! A weaning weight of 802 lbs and index of 118. Use him to produce those big steer calves, yet you will get great females. His dam is in the top 10% of the breed for milk.

	Fall 201	0 EPD's	~ Top o	f the bree	d in <mark>blue</mark>	
CE	BW	WW	YW	Milk	TM	MCE
-3.5	7.7	56.2	98.4	24.9	53.0	0.1
		5%	2%	10%	3%	

LCI 107R RIBSTONE 10X

C02939762 LCI 10X February 17 2010 BW: 108 Adj WWT: 743

K 64H RIBSTONE LAD 157K

LCI 157K RIBSTONE 107R

LCI 82H KAHLUA ANDIE 174M LCI 172H DUNBAR 104K

LCI 104K MISS DUNBAR 128M

LCI 82H MISS KAHLUA 146K

A stand out since birth. A calf with extra muscle, thickness and a big weaning weight. His dam is a big roomy, easy fleshing female that has produced consistently for us, with

t	his b	eing he	er 7th c	alf.				FN
		Fall 201	0 EPD's	~ Top o	f the bree	d in <mark>blue</mark>		Fa
Г	CE	BW	WW	YW	Milk	TM	MCE	RI
Г	1.3	7.7	56.8	106.7	25.1	53.5	0.3	KI
Г			4%	1%	10%	2%		M

LCI 156U RIBSTONE 56X

C02944830 LCI 56X February 07 2010

BW: 92 Adj WWT: 728

LCI 157K RIBSTONE 107R

LCI 107R RIBSTONE 156U

LCI 52N RIBSTONE GAL 120S LCI 6H WALDO 125P

LCI 125P WALDO LASS 43U

LCI T097 TAM O'LASS 43M

Reasonable birth weight, excellent weaning weight out of a first calf heifer. 43U is a full sister to 105S who has a top calf in the sale, Lot 1 and is the mother of our 154U herd sire a great cow family here

she, a great cow failing here.						
Fall 2010 EPD's ~ Top of the breed in blue						
CE	BW	WW	YW	Milk	TM	MCE
-1.1	6.4	49.7	88.3	25.1	50.0	0.7
		25%	10%	10%	10%	

	EPD'	s	Тор
I	SC	1.0	15%
	CW	51.6	25%
I	STAY	0.2	
	FMI	152.2	15%
	Fat	-0.008	30%
	REA	0.26	
ſ	Marb.	0.10	20%



Top

15%

15%

1%

2%

10%

20%

Top

3%

10%

1%

5%

10%







Top

Top

EPD's

Marb.

EPD's

EPD's

0.9

-0.05

EPD's

60.5

0.3

185.4

-0.036

0.41

0.12

CW

STAY

FMI

Fat

REA

Marb.

EPD's

1.3

68.0

0.7

184.6

-0.026

0.40

0.04

SC

CW

STAY

ΜI

March 9 2010

BW: 110 Adj WWT: 810

JNHR RED STANDARD 68R

LCI WB RED STANDARD 838U

JTB RIBSTONE LASS 902P LCI 6H WALDO 125P

LCI 125P WALDO LASS 44T

LCI 266M EXPANSION MISS 131P

A super young dam behind this fellow. A March calf with a weaning weight of 810 lbs. Lots of performance here.

FMI							
Fat		d in <mark>blue</mark>	f the bree	~ Top o	0 EPD's	Fall 201	
	MCE	TM	Milk	YW	WW	BW	CE
REA	-0.5	50.5	21.3	105.7	58.4	9.5	-4.3
Marb	-0.5	5%	20%	1%	3%	7.3	-4.5
		0,0	2070	170	0,0		

Top

15%

10%

40%

30%

EPD's

CW

Stay

1.0

61.8

-2.1

143.5

0.003

0.28

-0.10

LCI 159T STANMORE 6X

February 12 2010 C02939747 LCI 6X BW: 98 Adj WWT: 706

LBH 20J STANMORE 31R

LCI 31R KING STANMORE 159T

LCI 90M KINGSTON LADY 123R CFH 78J TRITON 107L

LCI 107L TRITON GAL 107P

LCI 36G MARY CHERRY 119L

A bull with performance, milk and out of 159T which assures soundness and easy

fleshi	ng.						Stay	-1.5
	Fall 2010	0 EDD2	Tomo	Cale a busa	d in Mass		FMI	134.1
				f the bree			Fat	-0.004
CE	BW	WW	YW	Milk	TM	MCE	REA	0.17
-2.2	6.8	56.0	82.8	22.9	50.9	-0.2	ICE21	0.17
		5%	20%	15%	5%		Marb.	0.03

LCI 40U NORTH STAR 39X

C02939899 LCI 39X BW: 62

February 08 2010 Adj WWT: 748

CJH L1 DOMINO 0041

R 0041 NORTH STAR 40U R STARLETTE 511

JNHR RED STANDARD 68R

LCI 68R STANDARD GAL 6U

LCI 157K RIBSTONE GAL 54R

Will definitely be a good heifer bull as was his father, yet has good performance. A 748 weaning weight and index of 110. He's in the top 5% of the breed for REA.

	Fall 201	0 EPD's	~ Top o	f the bree	d in blue		H
CE	BW	WW	YW	Milk	TM	MCE	ŀ
4.5	-0.6	36.1	59.0	19.9	38.0	2.9	1
4%	2%			35%		10%	1
	1000	The second second	7. 7. 7. 7. 7. 7. 7. 7. 7. 7. 7. 7. 7. 7		-	10000	Ť

EPD'	S	Top
SC	0.7	
CW	-	
Stay	-	
FMI	136.3	25%
Fat	-0.015	20%
REA	0.49	5%

0.05

Marb.

LCI 156U RIBSTONE 72X

C02944835 LCI 72X February 12 2010

BW: 87 Adj WWT: 734

LCI 157K RIBSTONE 107R

LCI 107R RIBSTONE 156U

LCI 52N RIBSTONE GAL 120S JNHR RED STANDARD 68R

LCI 68R STANDARD GAL 11U

LCI 155N MRS KING 65R

Another curve bender! An 87 lb birth weight, yet a 734 lb weaning weight. He is out of 68R daughter that has done a heck of a jo on her first calf.

Fall 2010 EPD's ~ Top of the breed in blue						
CE	BW	WW	YW	Milk	TM	MCE
-0.8	5.5	49.0	80.0	22.2	46.7	2.2
		25%	25%	15%	20%	15%

Top

EPD's

0.7

Top

2%

25%

40%

a	50	0.5	
b	CW	58.7	15%
	Stay	0.4	
	FMI	143.2	
CE	Fat	-0.012	15%
.2	REA	0.22	
%	Marb.	-0.03	

EPD's

EPD's

CW

Stav

FMI

0.7

79.0

-2.1

96.6

0.027

LCI 68R RED STANDARD 166X

C02940082 LCI 166X February 15 2010 BW: 105 Adj WWT: 754

JNHR RED STANDARD 283M

JNHR RED STANDARD 68R

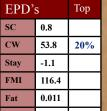
PDHR 3X STAND LASS 72B K 64H RIBSTONE LAD 157K

LCI 157K RIBSTONE GIRL 214N

LCI ROYAL QUEEN 138C

Bred in performance	and	milk	with	68R	&
157K in the pedigree.					

10 / 11 m 010 p 0018100.							FMI
	Fall 201	0 EPD's	~ Top o	f the bree	d in <mark>blue</mark>		Fat
CE	BW	WW	YW	Milk	TM	MCE	REA
-3.0	6.7	50.7	82.1	20.5	45.9	1.7	
		20%	20%	25%	20%	30%	Marb.



SC	0.8	
CW	53.8	20%
Stay	-1.1	
FMI	116.4	
Fat	0.011	
REA	0.25	40%
Marb.	-0.04	

LCI 68R RED STANDARD 126X

C02940043 LCI 126X January 28 2010 BW: 101 Adj WWT: 705

JNHR RED STANDARD 283M

JNHR RED STANDARD 68R

PDHR 3X STAND LASS 72B LCI KAHLUA 82H

LCI 82H KAHLUA LADY 116R

LCI MAVERICK LASS 190G

A calf with style and eye appeal with extra pigment bred in. His dam is a very sound

				giitoi.	ua uauş	Naiii
			ı.			
_	d in blue		~ Top o			
	TM	Milk	YW	WW	BW	CE
T	42.4	15.3	87.0	54.2	7.1	-4.5
Т	35%		15%	10%		

		10%	15%		35%		Marb.	-0.17	
-	A	5	THE CO.	West			and the last		
MAR.	ASSESSED FOR	ALC: N		er la	6	-	16		
	- A		A STATE OF	Marie Park	2000	1			
	B 50	100	Real L	1		1	4	100	/
医路槽		N. 600		1120	1	the.	pA.		
	All so		30			443	10		
100						200	100	-	
Billings		No.					The same of		



Top



LCI 838U RED STANDARD 86X

C02940018

LCI 86X

February 06 2010

Adj WWT: 657 BW: 100

JNHR RED STANDARD 68R

LCI WB RED STANDARD 838U

JTB RIBSTONE LASS 902P LBH 20J STANMORE 31R

LCI 31R STANMORE LASS 150T

LCI 6N ROBIN HOOD MISS 160R

A performance calf with extra hair and style. WW in top 2%, YW in top 1% of the breed,

-2.2	Stay					milk	as good	vet h
166	FMI			C.I. I	<i>T</i>			yetin
-0.0	Fat		d in blue	f the bree	~ Top o	0 EPD's	Fall 201	
0.0		MCE	TM	Milk	YW	ww	BW	CE
0.2	REA					(0.2		
		0.8	51.1	21.0	101.1	60.3	9.3	-3.6
0.0	Marb.		5%	20%	1%	2%		

EPD's Top 1.1 82.3 2% 1% .3 10%)2

LCI RED STANDARD 27X

C02944829 LCI 27X

February 14 2010

BW: 103 Adj WWT: 646

JNHR RED STANDARD 283M

JNHR RED STANDARD 68R

PDHR 3X STAND LASS 72B LCI 157K RIBSTONE 4P

LCI 4P RIBSTONE LASS 43S

LCI BRITTANY 27J

A great disposition, high performance. His dam is a roomy thick made cow.

							F
	Fall 201	0 EPD's	~ Top o	f the bree	d in <mark>blue</mark>		F
CE	BW	WW	YW	Milk	TM	MCE	ļ
-4.5	7.9	57.7	96.8	12.8	41.7	1.8	
		4%	3%				N

EPD'	S	Top	Ť
SC	0.9		ē
CW	57.6		8
Stay	-1.5		
FMI	120.4		
Fat	0.016		
REA	0.24		
Marb.	-0.10		



LCI 68R RED STANDARD 29X C02939890 LCI 29X February 16 2010

BW: 104 Adj WWT: 630

JNHR RED STANDARD 283M

JNHR RED STANDARD 68R

PDHR 3X STAND LASS 72B

96 ANDY 81F

LCI 81F ANDY GIRL 88L

LCI 86U LOUISE LASS 198X

This guy is growthy and long bodied. 88L has had 8 consecutive calves, so she has passed the test of time and is still very sound!

								FM
ı	Fall 2010 EPD's ~ Top of the breed in blue							
I	CE	BW	WW	YW	Milk	TM	MCE	Fat
ĺ	-5.0	7.6	47.9	66.6	10.0	33.9	0.4	
								Ma

Тор

20%

LCI 68R RED STANDARD 156X

LCI 40U NORTH STAR 83X

Adj WWT: 619

CJH L1 DOMINO 0041

R STARLETTE 511 LCI 6K KINGSTON 90M

LCI 90M KINGSTON GIRL 43R

LCI TAM O'LASS ET 57M

A bull that is out of the same dam as the herd

bull we sold to Brillhart Herefords in Mus-

selshell, Montana. Use this bull on heifers but you'll have big calves at weaning.

YW

68.8

LCI 90M KINGSTON LADY 118R

A pigmented, short marked 40U bull with

lots of performance. 133T's second calf, a

YW

106.8

Top of the breed in blue

TM

40.8

MCE

0.7

Milk

21.6

20%

February 20 2010

Top of the breed in blue

TM

50.4

MCE

-0.9

Milk

20.5

25%

LCI 83X

R 0041 NORTH STAR 40U

Fall 2010 EPD's

WW

38.5

LCI 40U NORTH STAR 8X

Adj WWT: 708

CJH L1 DOMINO 0041 R 0041 NORTH STAR 40U

> R STARLETTE 511 LCI 157K RIBSTONE 4P

LCI 4P RIBSTONE LASS 133T

cow with good milk and feet.

WW

59.9

3%

Fall 2010 EPD's

8.1

BW

3.6

C02940015

CE

1.0

C02939755

BW: 110

CE

-0.9

February 22 2010

C02940051 LCI 156X January 31 2010 BW: 108 Adj WWT: 672

JNHR RED STANDARD 283M

JNHR RED STANDARD 68R

PDHR 3X STAND LASS 72B

LCI KAHLUA 82H

LCI 82H KAHLUA LADY 51P

LCI 6K MRS KING 61M

A bull that will increase weaning and yearling weights. He is also extra long bodied.

ling	weights	s. He is	also e	xtra loi	ng bodi	led.	CW	66.8	
							Stay	-0.1	
			_				FMI	86.3	
	Fall 201	O EPD's	~ Top o	f the bree	d in blue		Fat	0.033	
CE	BW	WW	YW	Milk	TM	MCE	REA	0.26	
-4.5	7.3	52.9	83.3	12.1	38.5	-0.7	KEA	0.20	
		15%	15%				Marb.	-0.18	



EPD's

Stay

0.4

49.4

-1.8

121.0

-0.024

0.34









SC	0.5	
CW		
Stay		
FMI	128.6	
Fat	-0.004	
REA	0.30	30%
Marb.	-0.01	









Stay FMI 177.5 1% Fat -0.02 10% REA 0.50 5% Marb.

EPD's

0.5

033



Top

LCI 40U NORTH STAR 61X

C02939923

LCI 61X

CJH L1 DOMINO 0041

February 05 2010

BW: 81

Adj WWT: 632

R 0041 NORTH STAR 40U

R STARLETTE 511

JNHR RED STANDARD 68R

LCI 68R STANDARD GAL 47U

LCI 6K RAYNA 122M

Again a light birth weight bull out of 40U, yet still above breed average for WW and YW.

F	_								
F	Fall 2010 EPD's ~ Top of the breed in blue								
	MCE	TM	Milk	YW	WW	BW	CE		
R	1.0	38.0	16.4	70.8	43.3	3.6	1.4		
M									

EPD'	S	Тор
SC	0.5	
CW		
Stay		
FMI	135.6	25%
Fat	-0.013	20%
REA	0.48	10%
Marb.	-0.05	

Hereford Yearling Bulls



No bulls held back for spring bull sales. All our best are being offered. All bulls are wintered free of charge, but must be INSURED. Buyer can pick up their bull at their convenience by April 1st, 2011.

If the buyer should want the bull delivered this fall they may deduct \$100 off the purchase price.



LCI BD 81T STANMORE 316V

C02925749 BW: 92

LCIB 316W January 26 2009 Adj WWT: 816

Adj. YWT: 1235

LBH 20J STANMORE 31R

LCI 31R STANMORE 81T

LCI 81F ANDIE 81K LCI 157K RIBSTONE 79P

LCI BD 79P RIBSTONE GAL 301T BP 123H EXTRA LADY 15L

Look at the hip on this fellow, he is full of meat. He's the total package. Top performance (816 WW), top milk (+24.7), and excellent carcass.

	Fall 2010 EPD's ~ Top of the breed in blue													
CE	BW	WW	YW	Milk	TM	MCE	SC	CW	Stay	MPI	FMI	Fat	REA	Marb
0.8	6.6	59.2	92.1	24.7	54.3	1.5	1.5	77.4	-0.9	164.0	162.0	-0.015	0.29	0.16
		3%	5%	10%	2%	30%	15%	3%		2%	3%	15%	30%	15%





LCI 68R RED STANDARD 201W

BW: 90

C02929463 LCI 201W

February 01 2009

Adj WWT: 723

Adj. YWT: 1183

JNHR RED STANDARD 283M

JNHR RED STANDARD 68R

PDHR 3X STAND LASS 72B K 64H RIBSTONE LAD 157K

LCI 157K RIBSTONE GAL 110R

LCI 82H KAHLUA GIRL 155M

	Fall 2010 EPD's ~ Top of the breed in blue													
CE	BW	WW	YW	Milk	TM	MCE	SC	CW	Stay	MPI	FMI	Fat	REA	Marb
-1.1	4.3	44.3	73.8	19.9	42.0	2.2	0.9	36.0	0.7	149.6	106.2	0.023	0.12	0.07
				30%						20%				30%

Reasonable birth weight, good carcass merit and will raise top females out of a 157K cow.





C02929444 LCI 160W February 10 2009 BW: 92 Adj WWT: 787 Adj. YWT: 1133

JNHR RED STANDARD 283M

JNHR RED STANDARD 68R
PDHR 3X STAND LASS 72B
LCI 6K KING 155N

LCI 155N MRS KING 65R

LCI STAR BRIGHT 1J

Lighter birth weight, good performance, out of a good uddered thickly made cow who has a 107R bull calf in the sale also.

	Fall 2010 EPD's ~ Top of the breed in blue													
CE	BW	WW	YW	Milk	TM	MCE	SC	CW	Stay	MPI	FMI	Fat	REA	Marb
-3.4	4.7	44.9	66.1	15.6	38.0	2.8	0.5	58.6	0.9	142.6	101.9	0.003	0.18	-0.17
						10%		10%						





LCI RED CLASSIC 158W

C02929493 LCI 158W February 27 2009 BW: 104 Adj WWT: 786 Adj, YWT: 1201

JNHR RED STANDARD 283M

JNHR RED STANDARD 68R

PDHR 3X STAND LASS 72B LCI 157K RIBSTONE 46P

LCI 46P RIBSTONE LASS 153S

LCI 9M MRS KING 191P

A top individual that is short marked, pigmented, and good haired. Look at his extra thickness!

	Fall 2010 EPD's ~ Top of the breed in blue													
CE	BW	WW	YW	Milk	TM	MCE	SC	CW	Stay	MPI	FMI	Fat	REA	Marb
-3.6	7.8	56.6	86.6	18.3	46.6	1.2	0.7	74.2	-1.8	151.6	115.7	0.005	0.32	-0.21
		5%	15%		20%			3%		15%			25%	

LCI 68R RED STANDARD 120W

C02929428 LCI 120W January 29 2009 BW: 96 Adj WWT: 738 Adj, YWT: 1231



LCI 68R RED STANDARD 139W

C02929435 LCI 139W January 26 2009 BW: 98 Adj WWT: 665 Adj, YWT: 1017



JNHR RED STANDARD 283M

JNHR RED STANDARD 68R

PDHR 3X STAND LASS 72B LCI 6K KINGSTON 90M

LCI 90M KINGSTON GIRL 147R

LCI 172H DUNBAR GIRL 138K

Extra long bodied, reasonable birth weight and good performance.

Fall 2010 FDD's Top of the broad in Nuc												
Fall 2010 EPD's ~ Top of the breed in blue												
CE BW WW YW Milk	TM MCE	ľ										
CE BW WW IW	TIVI WICE	I										
-4.1 6.5 48.9 81.3 13.6	38.0 1.7											
25% 25%	30%	I										

EPD'	S	Тор
SC	0.4	
CW	54.8	20%
Stay	-0.6	
MPI	142.2	
FMI	107.4	
Fat	0.012	
REA	0.32	25%
Marb.	-0.17	

JNHR RED STANDARD 283M

JNHR RED STANDARD 68R

PDHR 3X STAND LASS 72B LCI 157K RIBSTONE 46P

LCI 46P RIBSTONE GAL 152S

LCI 90M MRS KING 118P

Pigmented and short marked. A stout fellow that will be a strong breeder.

A STATE OF THE PARTY OF			-		Action Control	the state of the	F						
Fall 2010 EPD's ~ Top of the breed in blue													
	1 411 201	LIDS	Top o	j inc orce	u m ome		F						
CE	BW	WW	YW	Milk	TM	MCE	E						
-2.9	6.3	47.5	64.3	16.2	40.0	1.7	r						
		30%					N						

	EPD'	s	Тор
	SC	0.5	
	CW	58.8	15%
	Stay	-1.5	
	MPI	140.4	
	FMI	98.3	
,	Fat	0.0	
3	REA	0.23	
	Marb.	-0.25	





LCI 159T KING STANMORE 97W

C02929419 LCI 97W March 04 2009 BW: 105 Adj WWT: 753 Adj, YWT: 1267

LBH 20J STANMORE 31R

LCI 31R KING STANMORE 159T

LCI 90M KINGSTON LADY 123R LCI 157K RIBSTONE 52N

LCI 52N RIBSTONE OZ 117T

LCI SUPERIOR LASS 56G

One of the top performance bulls in the sale yet has extra milk +22.9. His dam is a real sweet young cow this being her first calf.

	Fall 2010 EPD's ~ Top of the breed in blue													
CE	BW	WW	YW	Milk	TM	MCE	SC	CW	Stay	MPI	FMI	Fat	REA	Marb
-3.0	8.7	58.2	108.9	22.9	52.0	0.5	1.1	75.2	-1.2	160.2	197.6	-0.046	0.30	-0.10
		3%	1%	10%	4%			4%		4%	1%	1%	25%	



LCI 107R RIBSTONE 137W

C02929434 LCI 137W February 02 2009 BW: 102 Adj WWT: 753 Adj, YWT: 1192

K 64H RIBSTONE LAD 157K

LCI 157K RIBSTONE 107R

LCI 82H KAHLUA ANDIE 174M LCI 6K KINGSTON 90M

LCI 90M MRS KING 111P STORMOUNT 17L

Full brother to lot 14 in the sale. Dam is a soggy easy fleshing cow. Again performance and milk bred in. A very good carcass profile. In the top of the breed for REA and MARB.

	Fall 2010 EPD's ~ Top of the breed in blue													
CE	BW	WW	YW	Milk	TM	MCE	SC	CW	Stay	MPI	FMI	Fat	REA	Marb
0.8	5.2	49.5	82.2	23.2	48.0	2.3	1.1	52.4	0.2	156.2	161.3	-0.02	0.33	0.14
		25%	20%	15%	25%	15%	10%	20%		5%	3%	10%	25%	15%

LCI 31R STANMORE 177W

C02929456 LCI 177W February 01 2009 BW: 105 Adj WWT: 803 Adj. YWT: 1136

AGA 121G STANMORE 20J

LBH 31R STANMORE 31R

LBH 10S STAN LASS 34N LCI KAHLUA 82H

LCI 82H KAHLUA LADY 182N

LCI 36G MARY CHERRY 119L

One of 31R's best! Loads of performance, lots of hair and really stout. Look at his milk EPD and top carcass data.

Fall 2010 FPD's Top of the bread in blue												
Fall 2010 EPD's ~ Top of the breed in blue												
CE BW WW YW	Milk	TM	MCE									
CE DW WW IW	IVIIIK	1 1/1	MICE	L								
-1.7 6.7 57.8 79.6	26.6	55.5	0.5									
4% 25%	5%	1%		N								
470 2570	370	1 70		ш								

EPD's Тор 0.8 CW 75.6 4% Stay 0.0 MPI 166.8 1% FMI 135.4 25% at -0.005 REA 0.15 Marb. 0.12 15%

LCI 159T KING STANMORE 110W

C02929425 LCI 110W February 08 2009

BW: 92 Adj WWT: 703 Adj. YWT: 1169

LBH 31R STANMORE 31R

LCI 31R KING STANMORE 159T

LCI 90M KINGSON LADY 123R BP PANDA 122P

LCI 122P PANDA 76T

LCI 157K RIBSTONE GIRL 126N

Lots of red, coming from both sides of his pedigree. Good performance and a big milk number.

H		d in blue	f the bree	~ Top o	0 EPD's	Fall 201	
ŀ	MCE	TM	Milk	YW	WW	BW	CE
L	2.5	51.7	23.4	90.0	56.5	7.1	-2.1
	15%	15%	15%	5%	5%		

EPD'	S	Тор
SC	1.0	15%
CW	73.9	4%
Stay	-0.3	
MPI	161.1	4%
FMI	150.6	5%
Fat	-0.018	10%
REA	0.21	
Marb.	-0.09	

LCI BD 71S CLOONEY 357W

C02929452 LCI 357W

March 11 2009

BW: 108 Adj WWT: 728 Adj. YWT: 1201

EPD's

Marb.

EPD's

0.8

49.2 -1.3

SC

CW

Stay

Top

Top

C02925377

BW

EPD's

LCI 6H WALDO 125P

LCI 125P CLOONEY 71S

LCI 157K RIBSTONE GIRL 126N **BP LANDMARK 126H**

BP 126H LADY 78L

BP DIAMOND LADY 107G

A Ma	arch bu	ll that i	s short	marke	d and tl	hick.	CW	59.1	15%
Dam	is goo	d Bar I	ipe co	W.			Stay	-0.6	
	Age :		i de				MPI	147.6	25%
	E # 201	o EDD1	<i></i>	C.I. I			FMI	144.7	35%
				f the bree			Fat	-0.002	
CE	BW	WW	YW	Milk	TM	MCE	DEA	0.12	

LCI 4P RIBSTONE 153W

LCI 153W February 18 2009

Adj. YWT: 1220 Adj WWT: 784

K 64H RIBSTONE LAD 157K

LCI 157K RIBSTONE 4P

LCI SUPERIOR GIRL 121H LCI YOUNG RANGER 91B

LCI 91B DOMINO LASS 206E

ww

53.5

15%

LCI ROYAL QUEEN 138C

4P puts performance in all of his prog-	
eny. This bull is out of an 'E' cow that has	S
passed the test of time!	N
	F
Fall 2010 EPD's ~ Top of the breed in blue	

92.9

Milk

15.6

TM

42.3

35%

1.

	SC	1.1	10%	
-	CW	63.3	10%	
S	Stay	-0.7		
	MPI	149.1	20%	
	FMI	139.6	20%	
T.	Fat	0.013		
CE 1	REA	0.11		
•	Marb.	0.13	15%	

Тор

LCI 71S CLOONEY 116W

C02929426 LCI 116W

February 28 2009

22.5

Adj WWT: 717

Adj. YWT: 1154

LCI 6H WALDO 125P

LCI 125P CLOONEY 71S

LCI 157K RIBSTONE GIRL 126N 96 ANDY 81F

LCI 81F ANDIE 81K

LCI SOUTH ALTA LASS 104G

A youngster out of 71S and the grand old
81K cow that raised our 81T herd sire. Easy
fleshing and thickness bred in.

139.7	MPI			ea in.	iess bre	ı ınıckı	ing and	nesn			
150.6	FMI		11 77	C.I. I	T.	0 EDD1	E # 201				
-0.027	Fat		Fall 2010 EPD's ~ Top of the breed in blue								
0.10	REA	MCE	TM	Milk	YW	WW	BW	CE			
0.10	KEA	-0.2	40.9	19.6	73.0	42.6	7.7	-0.7			
b0.05	Marb.										



HARAGA FAMILY WON THE Alberta Hereford COMMERCIAL BREEDER OF THE YEAR





LCI 4P RIBSTONE 136W

C02929432 LCI 136W February 16 2009 Adj WWT: 712 Adj. YWT: 1129 BW: 108

K 64H RIBSTONE LAD 157K

LCI 157K RIBSTONE 4P

LCI SUPERIOR GIRL 121H SMITHSTON TAM O'SHANTER ET2

LCI T097 TAM O'LASS 93M

LCI RED DOLLY 71B

Short marked, top performance and from a good cow family.

ò	Fall 2010 EPD's ~ Top of the breed in blue														
	CE	BW	WW	YW	Milk	TM	MCE	SC	CW	Stay	MPI	FMI	Fat	REA	Marb
I	-3.7	7.7	55.4	89.1	12.8	40.5	1.4	1.2	52.8	-0.8	149.9	142.1	-0.004	0.13	0.08
			10%	10%				5%			20%	15%			30%





LCI 95S RIBSTONE 152W

C02929441 LCI 152W February 23 2009 Adj. YWT: 1139 BW: 105 Adj WWT: 707

LCI 157K RIBSTONE 4P

LCI 4P RIBSTONE 95S

LCI 81F ANDIE 214K LCI KAHLUA 82H

LCI 82H KAHLUA LADY 51P

LCI 6K MRS KING 61M

Super disposition, good performance, out of a Kahlua daughter that has a good 68R son in the sale also.

	Fall 2010 EPD's ~ Top of the breed in blue													
CE	BW	WW	YW	Milk	TM	MCE	SC	CW	Stay	MPI	FMI	Fat	REA	Marb
-0.8	5.9	50.3	82.0	14.0	39.1	-0.9	1.0	51.3	0.8	148.9	124.1	0.007	0.24	-0.03
		20%	20%							25%				

LCI 68R RED STANDARD 198W

C02929462 LCI 198W February 01 2009 BW: 98 Adj WWT: 754

Adj. YWT: 1137

JNHR RED STANDARD 283M

JNHR RED STANDARD 68R

PDHR 3X STAND LASS 72B LCI 157K RIBSTONE 35N


LCI 35N RIBSTONE GAL 26R

LCI T097 TAM O'LASS 44N

Short marked, pigmented and has that pleasing 68R look. His dam, 26R has a top udder and milk. 198W will build females.

		1. 99	64 1	Tr.	a EDD1	E 11 201		
F	Fall 2010 EPD's ~ Top of the breed in blue							
	MCE	TM	Milk	YW	ww	BW	CE	
R	WICE	1 1/1	IVIIIK	1 77	** **	ВW	CE	
	2.0	40.9	14.4	74.5	53.0	6.9	-4.9	
M	20%			40%	15%			
					100	Chicago III		

EFD	8	тор
SC	0.6	
CW	64.7	10%
Stay	-0.6	
MPI	147.1	25%
FMI	124.2	
Fat	-0.018	15%
REA	0.26	35%
Marb.	-0.21	



LCI 68R RED STANDARD 125W

C02929429 LCI 125W

January 27 2009

BW: 105 Adj WWT: 784

Adj. YWT: 1133

JNHR RED STANDARD 283M

JNHR RED STANDARD 68R

PDHR 3X STAND LASS 72B K 64H RIBSTONE LAD 157K

LCI 157K RIBSTONE GAL 125R

LCI 81F ANDIE 48K

A bull with a pleasing muscle pattern. He has a big REA and a top 157K mother.

	Fall 201	0 EPD's ~ Top of the breed in blue							
CE	BW	WW	YW	Milk	TM	MCE			
-3.4	7.2	53.2	74.2	19.3	45.9	1.2			
		15%	40%	35%	20%				

	1000	
EPD'	s	Тор
SC	0.7	
CW	66.3	10%
Stay	-3.6	
MPI	144.5	35%
FMI	127.1	
Fat	-0.012	25%
REA	0.35	20%

LCI 68R RED DUNBAR 7W

C02929396 BW: 116 Adj. YWT: n/a Adj WWT: 771

JNHR RED STANDARD 283M

JNHR RED STANDARD 68R

PDHR 3X STAND LASS 72B LCI 172H DUNBAR 104K

LCI 104K DUNBAR MISS 157M


LCI 82H MISS KAHLUA 121K

Dam has a good bull calf in the sale. Look her up sale day as she will be on display. A great older female.

_		1.00	Ca I	æ	a EDD:	E # 201						
Fall 2010 EPD's ~ Top of the breed in blue												
Ľ	MCE	TM	Milk	YW	WW	BW	CE					
1	MICE	1 IVI	IVIIIK	1 VV	VV VV	DW	CE					
Ľ	0.9	44.9	17.6	86.8	54.5	9.0	-6.5					
1		20%		15%	10%							
		20 / 0		13/0	10 /0							

EPD'	S	Тор
SC	0.6	
CW	80.7	2%
Stay	-1.1	
MPI	148.8	25%
FMI	122.7	
Fat	-0.008	30%
REA	0.22	
Marb.	-0.28	





Reference Herdsires



R 0041 NORTH STAR 40U

C02933968

March 05 2008

CJH L1 DOMINO 821

CJH L1 DOMINO 0041

CJH STARLET LASS 151 SR BOWMAN 263

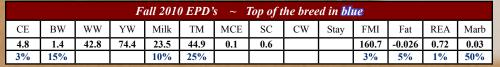
R STARLETTE 511

R STARLETTE 112

Exciting new genetics! A bull that is all bull! As a calf he traveled from Nebraska to Alberta and the same day kicked out with 40 heifers. In 42 days he had 97% pregnant. We are really proud how he has nicked on our cow herd. Super easy calving, his calves are early growth. His dam is an

> elite cow in Ridder's herd. A bull with good carcass. High selling bull in John and Mary Ridder's 2009 produc-

tion bull sale.





JNHR RED STANDARD 68R

C02872588

BW: 94

PMT 68R

April 02 2005 Adj WWT: n/a Adj YWT:n/a

JNHR STANDARD LAD 329J

JNHR RED STANDARD 283M

JNHR FIRST LADY 187E

MELSTAR STANDARD VOLT 3X

PDHR 3X STAND LASS 72B

PDHR 25S DOMINO LASS 71Y

2007 Calgary Champion Bull! A bull with wonderful breed character. A great muscle

> pattern and all over structural correctness. A bull that breeds in performance and extra REA.

	Fall 2010 EPD's ~ Top of the breed in blue													
CE	BW	WW	YW	Milk	TM	MCE	SC	CW	Stay	MPI	FMI	Fat	REA	Marb
-7.6	8.3	58.8	91.4	11.1	40.5	2.0	0.4	74.7	-2.4	144.6	94.6	0.021	0.39	-0.29
		3%	5%					4%		3%			15%	



LCI WB RED STANDARD 838U

BW: 106

LCI 838U

Adj WWT: 796

January 26 2008 Adj YWT: 1359

JNHR RED STANDARD 283M

JNHR RED STANDARD 68R

PDHR 3X STAND LASS 72B K 64H RIBSTONE LAD 157K

JTB RIBSTONE LASS 902P

LCI 9K QUIGLEY MISS ET 222M

A bull with performance in the top 1% of the breed

for WW & YW, yet above average milk. He consistently puts pounds in his progeny as well as hair and style.

	Fall 2010 EPD's ~ Top of the breed in blue														
CE	CE BW WW YW Milk TM MCE SC CW Stay MPI FMI Fat REA Marb													Marb	
-4.3	9.1	64.3	109.8	19.3	51.5	1.0	1.0	73.3	-2.1	162.1	143.1	0.004	0.41	-0.12	
		1%	1%	35%	5%			4%		4%	15%		15%		



LBH 20J STANMORE 31R

C02864574 BW: 85

Adj WWT: 746

February 16 2005 Adj YWT: 1223

AGA 4016D STANMORE 121G

AGA 121G STANMORE 20J

AGA 40E MISS STANMORE 80G SJSL HI 20 STAND LAD 10S

LBH 10S STAN LASS 34N

AGA 26H MISS STD BRITISH 120K

Deep ribbed, easy fleshing and very good footed. 31R sires calves with top performance, yet we feel the best part is his tremendous young females. He's in the top

	Fall 2010 EPD's ~ Top of the breed in blue													
CE	BW	WW	YW	Milk	TM	MCE	SC	CW	Stay	MPI	FMI	Fat	REA	Marb
1.0	5.0	60.7	86.6	31.4	61.8	2.6	1.0	67.6	-0.2	176.8	184.8	-0.035	0.25	0.32
		2%	15%	1%	15%			10%		1%	1%	2%	40%	1%

1% of the breed for milk and TM. He also has proven to be a top carcass bull. He has super EPD's.



LCI 31R KING STANMORE 159T

C02897303 BW: 92

Adj WWT: 830

January 18 2007 Adj YWT: 1332

AGA 121G STANMORE 20J

LBH 20J STANMORE 31R

LBH 10S STAN LASS 34N LCI 6K KINGSTON 90M

LCI 90M KINGSTON LADY 123R

LCI 82H MISS KAHLUA 94K

Deep, thick and easy fleshing like his sire. A bull that

consistently sires more pigment. Outstanding early growth, yet top milk numbers. His dam is highly regarded in our herd.

				Fall 2	2010 EI	PD's	~ Top	of the l	breed in	ı blue				
CE	BW	WW	YW	Milk	TM	MCE	SC	CW	Stay	MPI	FMI	Fat	REA	Marb
-3.1	7.5	62.1	97.0	26.8	57.9	1.2	0.9	90.7	-0.6	168.8	167.8	-0.026	0.26	0.03
		1%	3%	5%	1%			1%		1%	2%	5%	35%	

2010 Hereford Bull Calves

All bulls will be wintered free of charge, but they must be <u>INSURED!</u> Buyer can pick up their bulls at their own convenience by April 1st, 2011. If the buyer should want their bulls delivered this fall we will deduct \$100 from the purchase price.

Fall EPD Herefords Breed Averages

CE	BW	WW	YW	Milk	TM	MCE	SC CW	STAY	MPI	FMI	FAT	REA	MARB
1.0	3.7	42.3	69.6	15.8	37.0	0.6	0.7 34.7	-0.2	138.5	122.7	0.001	0.20	0.03



FALL 2010 ANGUS EPDS BULL AVERAGES

BW WW YW Milk SC YG REA Marb. Fat 2.9 39 70 16 0.36 31 +0.04 +0.18 +0.022



LCI 102T PRIME CUT 112W

LCI 112W 1520938 Feb. 25, 2009 BW: 76 lbs. Adj 205: 810 lbs AYW: 1242 62

THREE TREES PRIME CUT 0145

LCI 0145 PRIME CUT 102T

LCI 6G LINDA 1N WESTERN FREEDOM 505

LCI MISS FREEDOM 152T

LCI JEWELS ET 67R

A 76 lb birth weight and yet a 810 lb weaning weight. His dam is a model Freedom cow, excellent feet and udder.

Based on Fall 2010 EPD's Black Angus (PEd Est.)												
	Birth Weight	Weaning Weight	YRL Weight	Milk	Scrotal Circ.	YRL Gain	REA	Marb.	Fat			
EPD	+3.2	+49	+82	+18		+34	-0.18	+0.17	+0.008			



LCI 102T PRIME CUT 232W

LCI 232W 1520942 March 14 2009 BW: 95 lbs. Adj 205: 794 lbs AYW: 1239 LBS. 63

THREE TREES PRIME CUT 0145

LCI 0145 PRIME CUT 102T

LCI 6G LINDA 1N B/R NEW FRONTIER 095

LCI JEWELS ET 67R

GH MONARCH ROSE 18K

A weaning weight of 792 lbs and his yearling weight was 1239 lbs. Right out of the 102T mold. His dam is a top New Frontier female.

	Base	ed on Fa	ıll 2010	EPI	o's Bla	ck Ang	gus (PE	d Est.)						
	Birth Weight	Weaning Weight	YRL Weight	Milk	Scrotal Circ.	YRL Gain	REA	Marb.	Fat					
EPD														



LCI 109T FREEDOM 166W

LCI 166W 1520933 Februa BW: 92 lbs. Adj 205: 759 lbs AYW:

February 20 2009 AYW: 1312 64

WESTERN FREEDOM 505

LCI 505 FREEDOM 109T

LCI NEW FRONTIER LADY 67P IRONWOOD NEW LEVEL

LCI 9399 ROSE 143S

LCI NEW FRONTIER LADY 148P

A bull that will add pounds to your calves, yet they will be easy calving. A bull with top carcass data.

	Base	ed on Fa	ll 2010	EPI	's Bla	ck Ang	gus (PE	d Est.)					
	Birth Weight	Weaning Weight	YRL Weight	Milk	Scrotal Circ.	YRL Gain	REA	Marb.	Fat				
EPD													







LCI 26K OBJECTIVE 152X

LCI 152X BW: 82 lbs.

1553640 Adj 205: 749 lbs Feb. 4 2010

S S TRAVELER 6805 T510 S S OBJECTIVE T510 OT26

> S S MISS RITA R011 7R8 THREE TREES PRIME CUT 0145

LCI 0145 LINDA 93S

Birth

Weight

+3.5

Weaning

Weight

YRL

Weight

LCI 6G LINDA 1N

Light birth weight – big weaning weight, notice his EPD. Confirm light birth weight, lots of growth, milk and a very excellent carcass pedigree. His dam is a

special ET cow out of Prime Cut and our Linda 1N cow. Moderate framed, thick and easy fleshing.

	Base	ed on Fa	ıll 2010	EPE	o's Bla	ck Ang	gus (PE	d Est.)					
	Birth Weight	Weaning Weight	YRL Weight	Milk	Scrotal Circ.	YRL Gain	REA	Marb.	Fat				
EPD	EPD +1.7 +56 +101 +24 +0.05 +45 +0.14 +0.47 +0.004												



Scrotal

Circ.

Milk

YRL

Gain

+42

REA

+0.05

+.011

Fat

+.001

Angus Bull Calves



LCI 26K OBJECTIVE 163X

LCI 163X BW: 90 lbs.

65

1553655 Adj 205: 736 lbs

Feb. 21 2010

S S TRAVELER 6805 T510

S S OBJECTIVE T510 OT26 S S MISS RITA R011 7R8

CUDLOBE YELLOWSTON 1'03

LCI JASMINE ET 53R LCI FAITH 4L

A top carcass bull that is a way above average EPD profile. Clean made, extra muscle and stylist. Dam has sons working at Todd Coverdale and Burton Cattle Co.

	Based on Fall 2010 EPD's Black Angus (PEd Est.)												
									Fat				
EPD	+4.1	+51	+95	+25	+0.05	+45	+0.19	+0.40	-0.015				

Feb. 22 2010

LCI 109T FREEDOM 150X

LCI 150X BW: 85 lbs.

1553657 Adj 205: 795 lbs

WESTERN FREEDOM 505

LCI 505 FREEDOM 109T

LCI NEW FRONTIER LADY 67P THREE TREES PRIME CUT 0145

LCI 0145 LINDA 30S

LCI 6G LINDA 1N



This fellow is clean fronted, long bodied and a big hind quarter. He is out of a full sister to 152X's dam. A 85 lb birth weight, yet a 795 lb weaning weight.

1553634 LCI 127X BW: 92 lbs. Adj 205: 751 lbs

LCI 0145 PRIME CUT 102T

LCI 6G LINDA 1N

WINDOVER COMMITMENT 2K

THREE TREES PRIME CUT 0145

WILLDON VALENTINE MERCEDES 70M

WILLDON VALENTINE ROSHUMBA 3G



Based on Fall 2010 EPD's Black Angus (PEd Est.)

	Birth Weight	Weaning Weight	YRL Weight	Milk	Scrotal Circ.	YRL Gain	REA	Marb.	Fat
EPD	+4.3	+36	+67	+17		+30	-0.03	+0.14	+0.022

One of 102T best sons. All bull that is meaty and deep chested.


His dam is one of our best producers with sons working at Daley Ranches, Richard Hewitt, and Larry Mahachuk.











LCI 102T PRIME CUT 118X

LCI 118X BW: 82 lbs.

1553665 Adj 205: 836 lbs March 1 2010

THREE TREES PRIME CUT 0145

LCI 0145 PRIME CUT 102T

LCI 6G LINDA 1N **WESTERN FREEDOM 505**

LCI MISS FREEDOM 152T

LCI JEWELS ET 67R

A 836 lb weaning weight is phenomenal and he started with an 82 lb birth weight. His 505 dam is the right type...moderate framed but heavy, good uddered and footed.



Based on Fall 2010 EPD's Black Angus (PEd Est.) YRI. REA Rirth Weaning YRI. Milk Scrotal Marb. Fat Weigh Weight Weight Circ. Gain +4.4 +98 +18+37 +0.008

LCI 102T PRIME CUT 113X

LCI 113X BW: 100 lbs.

1553648 Adj 205: 737 lbs

Feb.09 2010

THREE TREES PRIME CUT 0145 LCI 0145 PRIME CUT 102T LCI 6G LINDA 1N

CUDLOBE YELLOWSTONE 1'03

LCI MISTY ET 57R

LCI HOPE 3L

ducer in our herd.

I'm impressed with this fellow's muscle pattern, phenotype and all over eye appeal. 57R has been a consistent pro-

Based on Fall 2010 EPD's Black Angus (PEd Est.) Rirth Weaning YRL. Milk Scrotal YRL. REA Marb. Fat Gain Weight Weight Weight Circ. +34 -0.11 +0.33 +0.016

LCI 109T FREEDOM 68X

LCI 68X BW: 94 lbs 1553643

Adj 205: 798 lbs

Feb. 05 2010

WESTERN FREEDOM 505

LCI 505 FREEDOM 109T

LCI NEW FRONTIER LADY 67P BENCHMARK EMULATION EXT

LCI 45S TIBBIE 129U

LCI 9399 PRIDE 77S

Almost an 800 lb weaning weight and out of a first calf heifer. Extra performance with milk bred into the pedigree.

	Based on Fall 2010 EPD's Black Angus (PEd Est.)												
	Birth Weight	Weaning Weight	YRL Weight	Milk	Scrotal Circ.	YRL Gain	REA	Marb.	Fat				
EPD	+6.5	+58	+97	+20		+39	+0.17	+0.22	+0.014				

Fat

+0.006

WESTERN FREEDOM 505

LCI 505 FREEDOM 109T

LCI NEW FRONTIER LADY 67P EBON HILL 7080 DATELINE 68'06

LCI MISS DATELINE 68U

EBON HILL BLACKCAP 9'05

A modest 74 lb birth weight and a 754 weaning weight out of a first calf heifer. Use this fellow on heifers, but don't be surprised at the big calves at weaning time.

THREE TREES PRIME CUT 0145

LCI 0145 PRIME CUT 102T

LCI 6G LINDA 1N **WESTERN FREEDOM 505**

LCI MISS FREEDOM 105T

LCI NEW FRONTIER LADY 153P

A curve bender! Comes with a light birth weight – top performance and out of a sweet young 505 daughter with a great disposition and a beautiful tight udder.

	Base	ed on Fa	ıll 2010	EPE)'s Bla	ck Ang	gus (PE	d Est.)	
	Birth Weanir Weight Weigh		YRL Weight	Milk	Scrotal Circ.	YRL Gain	REA	Marb.	Fat
EPD	+3.2	+49	+91	+18		+43	+0.05	+0.10	+0.004

Based on Fall 2010 EPD's Black Angus (PEd Est.) YRL Scrotal Birth Weaning Milk EPD +45 +3.5 +84 ± 16

Our lightest birth

breed average for

weaning weight.

Calving ease guaran-

teed, yet good early

weight pedigree but

still has EPD's above

LCI 102T PRIME CUT 180X

LCI 180X BW: 65 lbs. 1553644 Adj 205: 720 lbs

THREE TREES PRIME CUT 0145

Feb. 05 2010

LCI 109T FREEDOM 38X

LCI 38X

LCI 158X

BW: 88 lbs.

1553628

Jan. 27 2010

Feb. 16 2010

YRL

+39

-0.10

Feb. 10 2010

BW: 70 lbs Adj 205: 727 lbs

WESTERN FREEDOM 505

LCI 505 FREEDOM 109T

LCI NEW FRONTIER LADY 67P BENCHMARK EMULATION EXT

LCI 45S TIBBIE 186U

LCI REBA ET 106R

A bull with a 70 lb birth weight, but yet has a 727 weaning weight. Out of a fine first calf heifer.

+0.15

LCI MISS FREEDOM 541 LCI DESTINY 1M
Based on Fall 2010 EPD

Weaning

Weight

LCI 0145 PRIME CUT 102T

LCI 6G LINDA 1N

WESTERN FREEDOM 505

-	AT.	Charles	100										
2010 EPD's Black Angus (PEd Est.)													
YRL Weight	Milk	Scrotal Circ.	YRL Gain	REA	Marb.	Fat							
+76	+14		+35	-0.25	+0.10	+0.013							

Feb. 03 2010

Based on Fall 2010 EPD's Black Angus (PEd Est.)												
	Birth Weight	Weaning Weight	YRL Weight	Milk	Scrotal Circ.	YRL Gain	REA	Marb.	Fat			
EPD	+1.0	+30	+55	+9		+22	+0.10	+0.24	+0.012			

Based on Fall 2010 EPD's Black Angus (PEd Est.)

Scrotal

Circ.

Milk

+17

LCI 102T PRIME CUT 115X

LCI 115X BW: 87 lbs.

EPD

Rirth

Weight

+0.1

1553639

Adj 205: 734 lbs

LCI 102T PRIME CUT 158X

THREE TREES PRIME CUT 0145

1553651

Adj 205: 733 lbs

LCI 0145 PRIME CUT 102T LCI 6G LINDA 1N PEAK DOT HOBSON 57N

LADY OF PEAK DOT 575S LADY OF PEAK DOT 402J A thick made bull that is easy to look at. 575S is a model range cow with moderate frame and a nice tight udder. Above breed average for weaning weight yet an 88 lb birth weight.

Fat

+0.020

THREE TREES PRIME CUT 0145 LCI 0145 PRIME CUT 102T

LCI 6G LINDA 1N PEAK DOT HOBSON 57N

BARDOLIA OF PEAK DOT 456S BARDOLIA OF PEAK DOT 255H

growth through to yearling. This young Peat Dot cow is a producer for us. A son is working at Todd

Hollingworth.

Based on Fall 2010 EPD's Black Angus (PEd Est.)											
	Birth Weight	Weaning Weight	YRL Weight	Milk	Scrotal Circ.	YRL Gain	REA	Marb.	Fat		
EPD	+3.4	+44	+82	+16		+37	-0.04	+0.09	+0.022		

LCI 97X

1553642

Feb. 04 2010

LCI 102T PRIME CUT 97X

BW: 87 lbs.

THREE TREES PRIME CUT 0145

Adj 205: 734 lbs

A Prime Cut bull calf that promises to

LCI 0145 PRIME CUT 102T

LCI 6G LINDA 1N **KDF POWERLINE 28N**

HEROINE OF PEAK DOT 485S HEROINE OF PEAK DOT 553K be easy fleshing and thick like his dad.

LCI 109T FREEDOM 58X

LCI 58X

EPD

Birth

Weight

+4 1

1553647

YRL.

Weight

+78

Feb. 08, 2010

YRL

Gain

+36

-0.08

+0.10

BW: 76 lbs. Adj 205: 707 lbs

Weaning

Weight

+40

WESTERN FREEDOM 505

LCI 505 FREEDOM 109T LCI NEW FRONTIER LADY 67P

EBON HILL 1531 AMBUSH 153'04

LCI AMBUSH GAL 123U

EBON HILL CJ ERICA 38'06

He is just out of a first calf heifer but right in there with the best! A 76 lb birth weight, yet 707 weaning weight. He'll work wherever you need him.

Based on Fall 2010 EPD's Black Angus (PEd Est.)											
	Birth Weaning YRL Milk Scrotal YRL REA Mark Weight Weight Weight Circ. Gain								Fat		
EPD	+5.0	+42	+75	+15		+32	-0.14	+0.14	+0.024		

	Based on Fall 2010 EPD's Black Angus (PEd Est.)												
	Birth Weight	Weaning Weight	YRL Weight	Milk	Scrotal Circ.	YRL Gain	REA	Marb.	Fat				
EPD	+3.6	+43	+76	+16		+35	+0.04	+0.23	+0.013				

1553637 Adj 205: 712 lbs

Feb. 03, 2010

LCI 102T PRIME CUT 175X

LCI 175X BW: 91 lbs.

1553626 Adj 205: 703 lbs Jan. 25, 2010

THREE TREES PRIME CUT 0145 LCI 0145 PRIME CUT 102T

LCI 6G LINDA 1N IRONWOOD NEW LEVEL

LCI NEW LEVEL MISS 101T LCI MONARCH GAL 106P

Below breed average for birth weight, yet above breed average for weaning and yearling weight. Out of a moderate framed good

uddered New Level dam. She has a son at Burton Cattle Co.

THREE TREES PRIME CUT 0145

LCI 0145 PRIME CUT 102T

LCI 6G LINDA 1N IRONWOOD NEW LEVEL

LCI 9399 LINDA 126S

LCI MONARCH GAL 106P

He is out of a young New Level cow that has a super udder. Truly a perfect range cow with plenty of middle.

	Based on Fall 2010 EPD's Black Angus (PEd Est.) Birth Weaning YRL Milk Scrotal YRL REA Marb. Fat									b	Based on Fall 2010 EPD's Black Angus (PEd Est.)									
	Birth Weight	Weaning Weight	YRL Weight	Milk	Scrotal Circ.	YRL Gain	REA	Marb.	Fat			Birth Weight	Weaning Weight	YRL Weight	Milk	Scrotal Circ.	YRL Gain	REA	Marb.	Fat
PD	+2.3	+41	+73	+17		+33	-0.08	+0.10	+0.020	f	EPD	+5.5	+44	+76	+17		+33	+0.02	+0.13	+0.043

LCI 102T PRIME CUT 160X

LCI 160X BW: 80 lbs.

EP

1553653

Feb. 20, 2010

Adj 205: 697 lbs

LCI 102T PRIME CUT 179X

LCI 179X BW: 82 lbs.

1553638 Adj 205: 689 lbs

THREE TREES PRIME CUT 0145

Feb. 03, 2010

THREE TREES PRIME CUT 0145

LCI 0145 PRIME CUT 102T

LCI 6G LINDA 1N EBON HILL BLACK DESIGN 41'03

EBON HILL BLACKCAP 290'05 EBON HILL BLACKCAP 290'95

A son is working at McNab Ranch.

A late February bull that will grow into one of the good ones. 290R always produces awesome calves.

LCI 0145 PRIME CUT 102T LCI 6G LINDA 1N

WESTERN FREEDOM 505

LCI MISS FREEDOM 135T

WESTERN JEANA 12R

Again, a bull that could be used on heifers, but has the performance to use on cows. You could build a cow herd

around 179X with the super females in his pedigree.

Based on Fall 2010 EPD's Black Angus (PEd Est.)										
	Birth Weight	Weaning Weight	YRL Weight	Milk	Scrotal Circ.	YRL Gain	REA	Marb.	Fat	
EPD	+1.7	+34	+65	+17		+31	-0.04	+0.24	+0.014	

Based on Fall 2010 EPD's Black Angus (PEd Est.)										
	Birth Weight	Weaning Weight	YRL Weight	Milk	Scrotal Circ.	YRL Gain	REA	Marb.	Fat	
EPD	+3.4	+43	+77	+18		+36	-0.22	+0.16	+0.018	



S S OBJECTIVE T510 OT26

IMP 26K

1179389

April. 4, 2000

DHDTRAVELER 6877

S S TRAVELER 6807 T510

S S MISS HI SPADE A114

S S RITO RITO R76 R011

S S MISS RITA R011

S S MISS ULTRESS U56



Objective is a dominant source of performance and merit in the Angus breed today. One of the breeds lightest birth weights, yet breed leading in WW & YW. His daughters excel with eye appeal, added capacity and excellent rib shape with top udder quality.

+30 milk EPD confirms they milk. His carcass EPD's are outstanding. All this with over 10,000 progeny recorded confirms accuracy.

Based on Fall 2010 EPD's Black Angus (PEd Est.)										
	Birth Weight	Weaning Weight	YRL Weight	Milk	Scrotal Circ.	YRL Gain	REA	Marb.	Fat	
EPD	+1.1	+70	+124	+30	+0.10	+53	+0.37	+0.79	-0.029	



Sires @ LCI

LCI 505 FREEDOM 109T

LCI 109T 1394248 January 19, 2007 BW: 87 AWW: 866 lbs AYW: 1410 lbs

TC FREEDOM 104

WESTERN FREEDOM 505

WESTERN MISSIE 5N B/R NEW FRONTIER 095

LCI NEW FRONTIER LADY 67P

LCI FAITH 4L

A bull with outstanding early growth, yet his calves come early. We really appreciate the docile temperament this bloodline has. He also has above average milk and good carcass merit.

LCI 0145 PRIME CUT 102T

LCI 102T 1395975 January 25, 2007 BW: 93 AWW: 768 lbs AYW: 1387 lbs

SUMMITCREST PRIME CUT 1G42

THREE TREES PRIME CUT 0145

BLACK TOOTH LADY B O G L BATTLE DRY 427

LCI 6G LINDA 1N

SANDY BAR LINDA 6G

Probably the most naturally thick and easy fleshing bull I have ever worked around. His donor cowmother Linda 1N has the same quality, such good range cattle. Super rock hard feet and clean tight udder. Stick them out on a stubble field and they will gain weight!

	Based on Fall 2010 EPD's Black Angus (PEd Est.)									
	Birth Weight	Weaning Weight	YRL Weight	Milk	Scrotal Circ.	YRL Gain	REA	Marb.	Fat	
EPD	+1.1	+70	+124	+30	+0.10	+53	+0.37	+0.79	-0.029	

Based on Fall 2010 EPD's Black Angus (PEd Est.)										
	Birth Weight	Weaning Weight	YRL Weight	Milk	Scrotal Circ.	YRL Gain	REA	Marb.	Fat	
EPD	+2.8	+41	+75	+18	+39	+34	-0.15	+0.20	+0.040	

